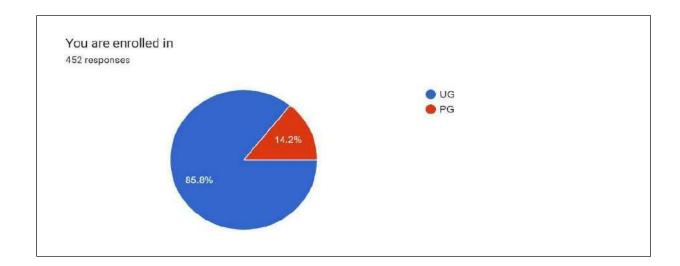


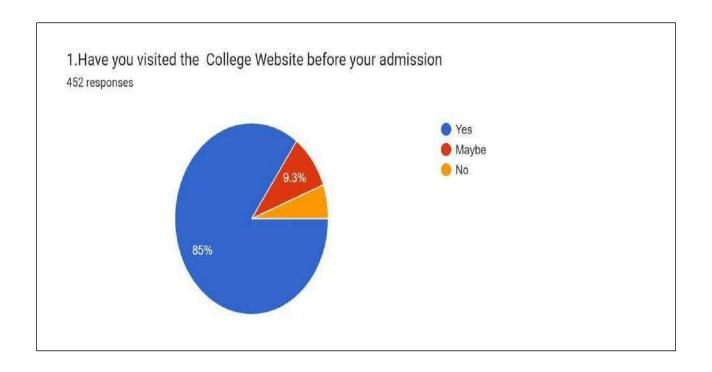
BASANTI DEVI COLLEGE, KOLKATA NAAC Accredited

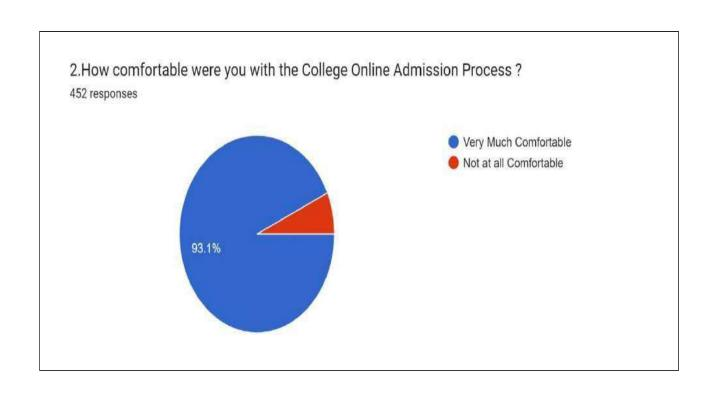
Affiliated to University of Calcutta

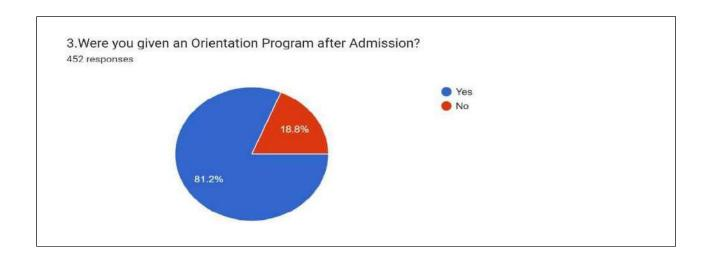
STUDENT SATISFACTION SURVEY REPORT (2022-2023)

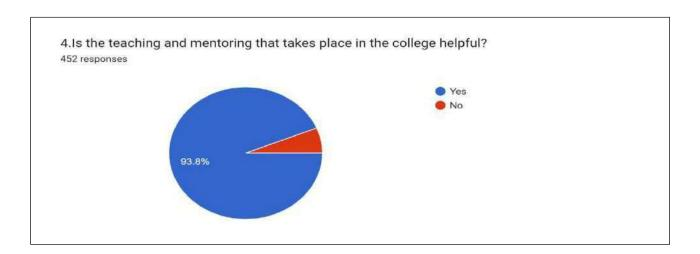
The Internal Quality Assurance Cell of Basanti Devi College, Kolkata conductedOnline Student Satisfaction Survey (2022-2023) on Teaching –Learning & Evaluation Process of the Institution. A total number of 452 students participated in the online survey. The findings of the survey are analyzed below:-

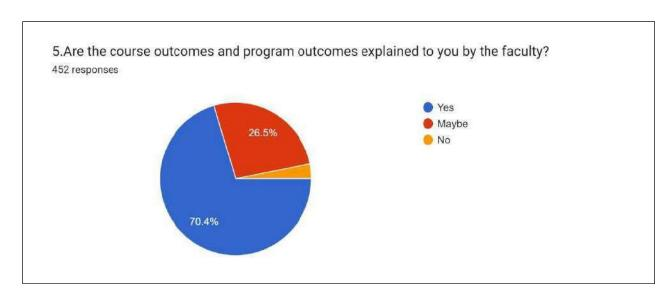


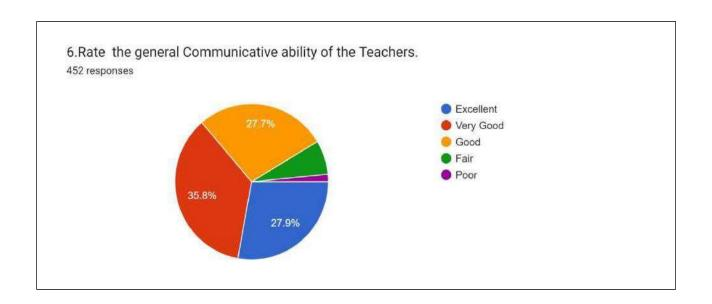


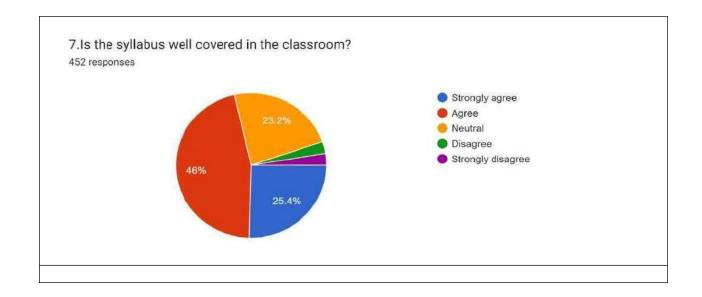


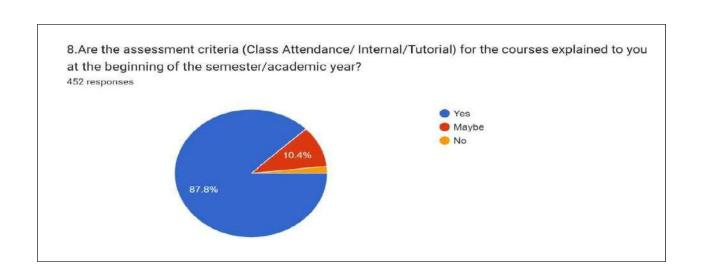


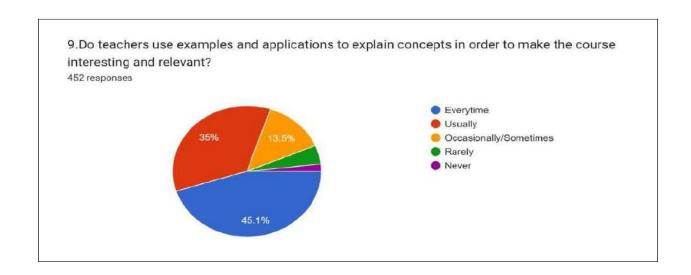


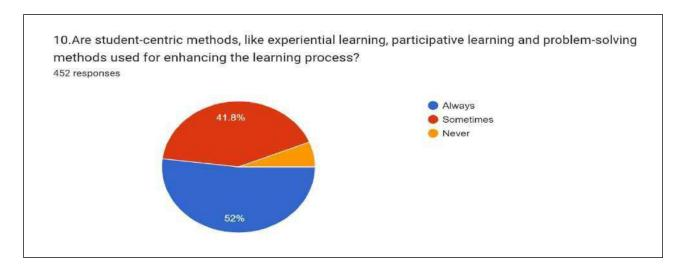


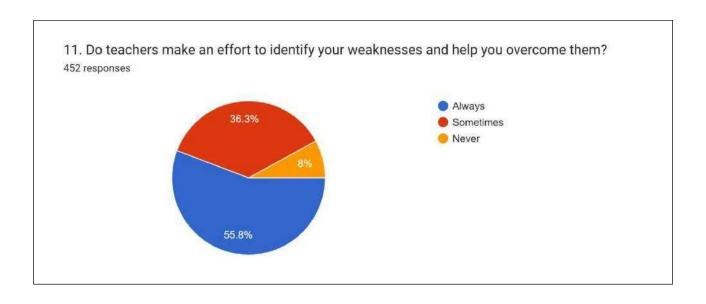


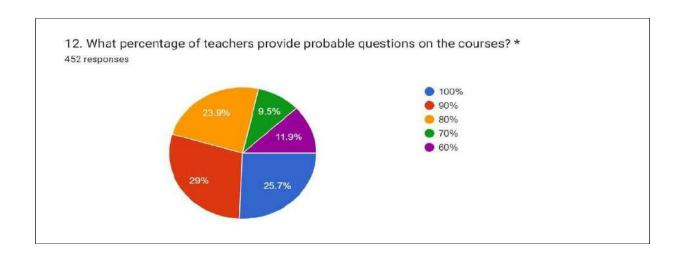




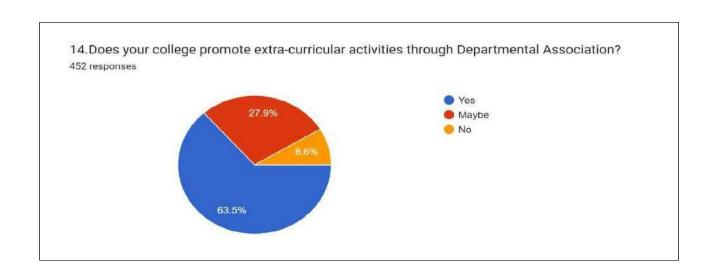


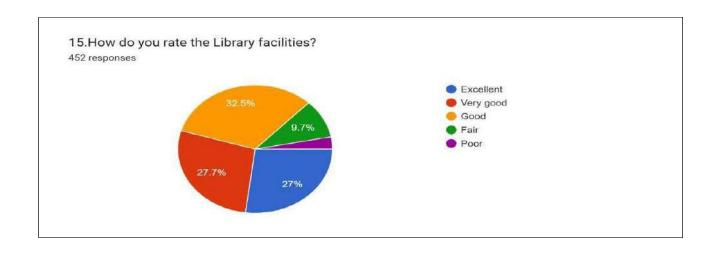


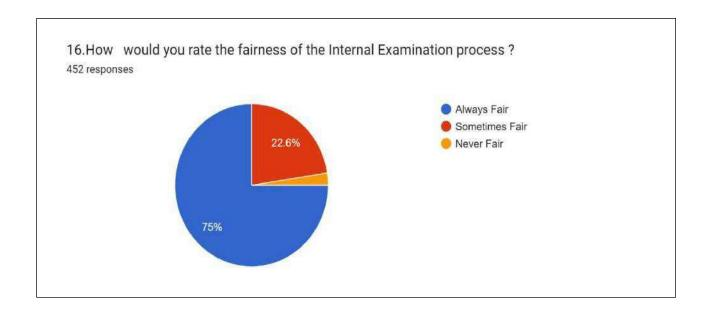





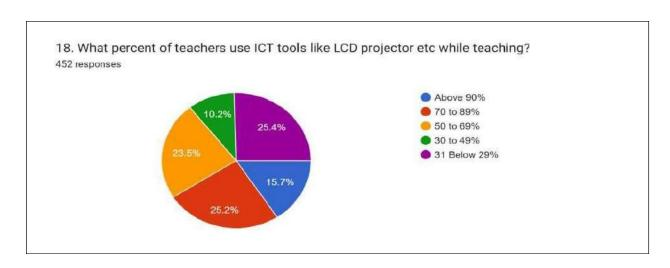


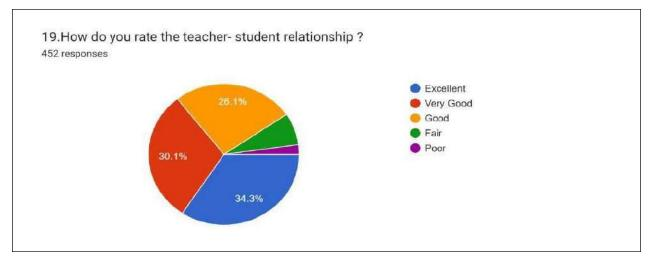


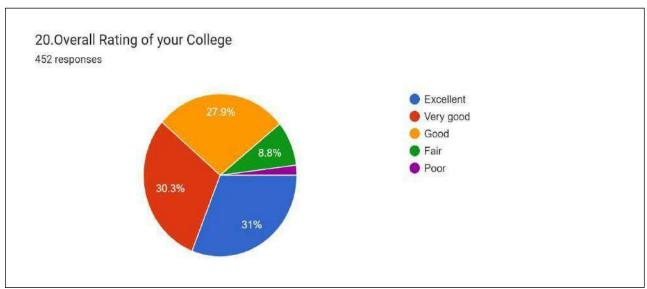












SUMMARY OF STUDENT SATISFACTION SURVEY (2022-2023)

A total of 452 students responded in Online Student Satisfaction Survey, 2022-2023. From the above data it can be apprehend that -

- > 85% students visited college website before taking admission.
- > 93% Students responded that they are comfortable with the college online Admission Process.
- ➤ 81.2% students agreed that College organized Orientation Program for them after admission.
- ➤ 93.8% students agreed that teaching- learning process & mentoring of the teachers helped them a lot.
- ➤ 70.4 % students agreed that Course Outcomes & Program Outcomes are explained to them by the faculty.
- Regarding general communication ability of the teachers,
 27.9% students gave Excellent, 35.8% gave Very Good & 27.7
 % students gave Good.
- > Regarding Completion of syllabus in time, 71.4 % students agreed.
- ➤ 87.8% students agreed that the assessment criteria for the courses are explained by the faculty at the beginning of the semester/academic year.
- ➤ 52% students agreed that the experiential Learning, Participative learning & Problem Solving methods are used for better learning, 42 % students replied sometimes & 2% students replied Never.
- > 92% students agreed that teachers identify the area of weakness of students and help them to overcome it.
- > 88.6% students replied that teachers provide probable questions on each paper/course.

- ➤ 89% students are of the opinion that the college organizes Seminars/ Workshops/ Webinars/ Special Lectures for enhancement of knowledge.
- ➤ Around 91% of students agreed that teachers encourage students to participate in extra- curricular & co curricular activities offered by the college.
- > 87% students responded positively towards college library facilities.
- > 97% students responded positively regarding fairness of internal Assessment.
- > 75% students are of the opinion that teachers use ICT Tools while teaching.
- > 90% of students responded positively regarding Teacherstudent relationship.
- ➤ Regarding overall rating of the college, 89% students responded positively.
